2009 Ohio Health Issues Poll





experiencing serious problems paying for gas, getting a goodpaying job, and paying for healthcare and health insurance, according to the Fall 2008 Ohio Health Issues Poll. Nine months later, the 2009 Ohio Health Issues Poll revisited the topic of problems Ohioans are facing due to changes in the economy. The Kaiser Health Tracking Poll¹ asked adults across the nation similar questions at the same time.

The percentage of Ohio adults reporting any serious problem or serious problems getting a good paying job, paying their rent or mortgage, or paying credit card or other personal debt remained about the same between September '08 and June '09.

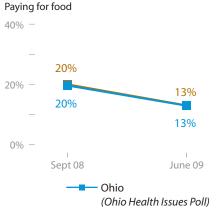
Fewer Reported Serious Problems Paying for Gas, Healthcare, and Food

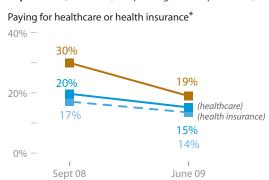
Fewer Ohio adults and adults across the nation reported serious problems with paying for gas in June '09 than September '08. Gas prices also fell during that time, from a U.S. average of \$3.65 per gallon the week ending September 8, 2008, to

¹ Data from the Kaiser Health Tracking Poll can be found at http://www.kff.org/kaiserpolls/ trackingpoll.cfm.

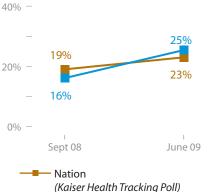
Paying for gas 40% 39% 40% 36% 23% 20% 20% -







Losing money in the stock market



* The Ohio Health Issues Poll had "problems paying for healthcare" and "problems paying for health insurance" as two separate choices, while the Kaiser Health Tracking Poll had them as one choice.

\$2.62 per gallon the week ending June 8, 2009.²

Fewer Ohio adults and adults across the nation also reported serious problems paying for healthcare or health insurance and paying for food between September '08 and June '09.

² Gas price data from the Energy Information Administration can be found at http://tonto. eia.doe.gov/dnav/pet/hist/mg_rt_usw.htm.

More Reported Serious Problems Losing Money in the Stock Market

More Ohio adults and adults across the nation reported serious problems with losing money in the stock market. The Dow Jones Industrial Average closed at 11,510.74 on September 8, 2008, and at 8,764.49 on June 8, 2009.3

³ Dow Jones closing data can be found at CNN Money at http://money.cnn.com/quote/ historical/historical.html?symb=INDU.

These findings unless otherwise noted are from The Health Foundation of Greater Cincinnati's Ohio Health Issues Poll, part of the Ohio Poll conducted June 1-12, 2009, by the Institute for Policy Research at the University of Cincinnati. A random sample of 812 adults from throughout Ohio was interviewed by telephone. In 95 of 100 cases, statewide estimates will be accurate to ±3.4%. In addition to sampling error, there are other sources of variation inherent in public opinion studies, such as non-response, question wording, or context effects that can introduce error or bias. For more information about the Ohio Health Issues Poll, please visit www.healthfoundation.org/ohip.html.