Depression in Greater Cincinnati

Results from The Health Foundation of Greater Cincinnati's 2005 Greater Cincinnati Community Health Status Survey

The Greater Cincinnati
Community Health Status Survey
(GCCHSS) is a project of The
Health Foundation of Greater
Cincinnati. The GCCHSS is
conducted by the Institute for
Policy Research at the University
of Cincinnati.

Topics included in the GCCHSS include access to and satisfaction with healthcare, medical debt, mental and physical health status, nutrition and exercise, cigarette and alcohol use, and others.

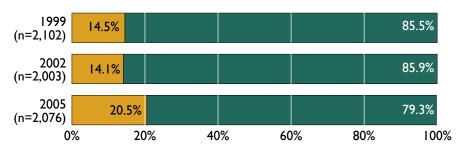
A total of 2,077 randomly selected adults residing in 8 Ohio counties, 9 Kentucky counties, and 5 Indiana counties were interviewed by telephone between August 16 and October 24, 2005. The potential sampling error for the survey is ±2.2%.

For more information, please visit our web site at www. healthfoundation.org/gcchss.html. For the complete survey dataset, visit www.oasis.uc.edu.

Community partners that helped develop the GCCHSS include:

- Anthem Foundation of Ohio
- Center for Closing the Health Gap
- Child Policy Research Center
- City of Cincinnati Health Department
- · Council on Aging
- Employer Health Care Alliance
- Foundation for a Healthy Kentucky
- Hamilton County Health Department
- Health Improvement Collaborative
- Northern Kentucky Health Department
- Northern Kentucky University Center for Latino and Multicultural Studies
- United Way of Greater Cincinnati
- University of Cincinnati
 Institute for Policy Research
- University of Cincinnati Institute for the Study of Health
- Urban Appalachian Council

Adults reporting they have ever been told by a healthcare provider that they have depression



One in five Greater Cincinnatians (20.5%) reported that a healthcare provider has told them they have depression, up significantly from about 14% in 2002 and 1999¹.

In Greater Cincinnati, the people who have been told they have depression were more likely than the region to (please see the next page for data):

- · be obese.
- report no moderate or vigorous activity,
- have higher stress levels than they would like.
- · be a current smoker,
- pay a lot "out of pocket" for things not covered by their health insurance, and
- have problems paying medical bills.

They were less likely than the region to (please see the next page for data):

- report their health status as excellent or very good, and
- feel positively about their community.

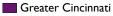
(continued on next page)

¹The national rate of depression is about 5%; however, this national rate reflects people diagnosed according to the guidelines in the American Psychiatric Association's Diagnostic and Statistical Manual of Mental Disorders IV (DSM-IV). The GCCHSS simply asked people if they had ever been told by any healthcare provider that they had depression, not if they had been diagnosed according to the DSM-IV.

Greater Cincinnatians more and less likely to have been told by a healthcare provider they have depression (2005 data)

Demographic	% told they have depression		
Region	20.5%		
Age			
18 to 29	21.9%		
46 to 64	21.8%		
30 to 45	19.0%		
Sex			
Female	25.7%		
Male	14.9%		
Ethnicity			
White Appalachian (1st and 2nd generation)	24.5%		
White Non-Appalachian	18.9%		
Family Income			
Between 100–200% FPG ¹	32.8%		
Above 200% FPG	15.9%		
Education			
Less than high school	27.1%		
College graduate	13.5%		
Health Insurance			
Medicaid	33.2%		
Private or self-insured	18.09		

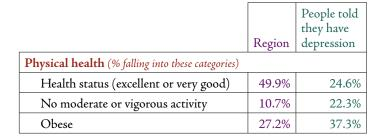
¹ The federal poverty guideline (FPG) in 2005 was an annual income of \$19,350 for a family of 4.



Greater Cincinnatians who have been told by a healthcare provider that they have depression

Physical health (% falling into these categories)





Stress (% reponding "yes")



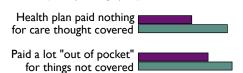
Stress (% responding "yes")		
Stress level is higher than you'd like	50.0%	77.7%

Cigarette and alcohol use (% falling into these categories)



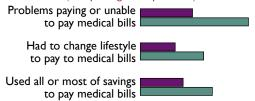
Cigarette use (% falling into these categories)		
Current smoker	30.0%	45.1%

Insurance (% responding "yes")



Insurance (% responding "yes")			
Your health plan didn't pay anything for care you thought was covered	21.6%	36.0%	
You had to pay a lot "out of pocket" for things not covered by your plan	28.2%	37.9%	

Medical debt (% reporting these problems)



Medical debt (% reporting these problems)		
Problems paying or unable to pay medical bills	21.1%	43.7%
Had to change lifestyle to pay medical bills	14.1%	25.6%
Used up all or most of savings to pay medical bills	17.3%	29.1%

Community (% reporting they agree)

/ \	0 /			
People can depend on each other in my community				
Living in my community gives me a secure feeling				
People know they can get help if they are in trouble				
In an emergency, people I do not know would help				
People should not get too friendly with each other				
0%	20%	40%	60%	80%
Greate	r Cincinnati			

Greater Cincinnatians who have been told by a healthcare provider that they have depression

Community (% reporting they agree)		
People can depend on each other in my community	74.6%	65.0%
Living in my community gives me a secure feeling	83.0%	73.5%
People in my community know they can get help from the community if they are in trouble	75.7%	67.7%
If I had an emergency, even people I do not know in my community would be willing to help	82.5%	74.4%
There is a feeling in my community that people should not get too friendly with each other	19.0%	30.5%